



Investor Presentation

Consolidated 6M-2021

- energized for stronger performance -

















Disclaimer & Cautionary Statement

This document is not, and nothing in it should be construed as, an offer, invitation or recommendation in respect of the Company's credit facilities or any of the Company's securities. Neither this presentation nor anything in it shall form the basis of any contract or commitment. This document is not intended to be relied upon as advice to investors or potential investors and does not take into account the investment objectives, financial situation or needs of any investor.

The Company has prepared this document based on information available to it that have not been independently verified. No representation or warranty, expressed or implied, is provided in relation to the fairness, accuracy, correctness, completeness or reliability of the information, opinions or conclusions expressed herein. The information included in this presentation is preliminary, unaudited and subject to revision upon completion of the Company's closing and audit process.

This document may include forward-looking statements concerning the Company's plans, objectives, goals, strategies, future events, future performance, capital expenditures, business trend, and other information that is not historical. When used in this document, the words "estimates", "expects", "anticipates", "projects", "plans", "intends", "believes", "predicts", "forecasts", or future or conditional verbs, such as "will", "should", "could", or "may" and variations of such words or similar expressions are intended to identify forward-looking statements. All forward-looking statements, including, without limitation, management's examination of historical operating trends and data are based upon the Company's expectation and various assumptions. Future events or results may differ from those anticipated or expressed in these forward-looking statements.

All forward-looking statements attributable to the Company or persons acting on its behalf apply only as of the date of this document. The Company undertakes no obligation to update or revise forward-looking statements to reflect events or circumstances that arise after the date made or to reflect the occurrence of unanticipated events.



Table of Contents



Company Overview The Car Subhalding L. Landership LONGO

The Gas Subholding | Leadership | 9M-2021 Highlights

- 9M-2021 Updates
 Operational | Financial
- 3 9M-2021
 Strategic Projects & Investment Updates
 Crude Oil Transportation Pipeline | Oil to Gas Conversion for Refineries
 Oil to Gas Conversion for Power Plants | City Gas Projects



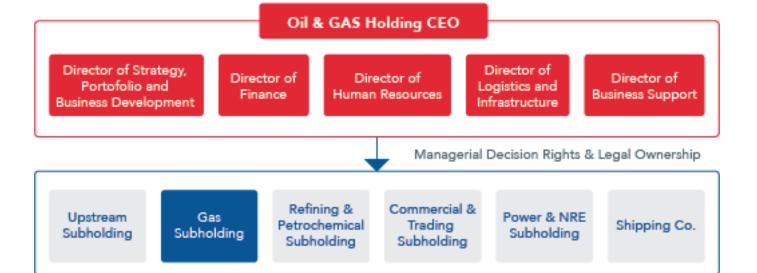
Company Overview





Gas Transformation, Oil & Gas Holding and Gas Subholding Role

PT Perusahaan Gas Negara (PGN) as Pertamina's Sub-holding that plays a major role in both transmission and distribution natural gas in Indonesia.



Oil & Gas Holding Role:

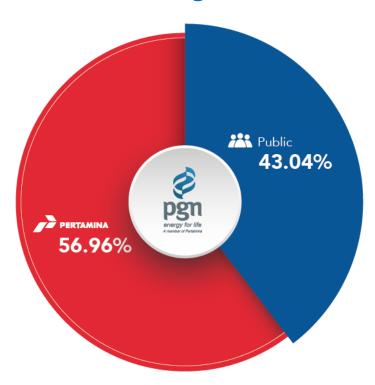
- Develop Business Portfolio and Synergies among Pertamina Group
- 2. Accelerate New Business Development
- 3. Carrying out the Mandate as a Development agent for National Energy Independence

Subholding Role

- 1. Running the Business end to end, And Encouraging Operational Excellence
- 2. Accelerate Business Development and Capabilities in the Existing Business Environment
- 3. Increase Capability and Flexibility in Partnership and Financing



The Subholding Gas Co.



Gas Subholding Vision and Mission

Vision

To be World Leading National Gas Company for a Sustainable Future and National Energy Sovereignty.

Mission

Conducting gas business in Midstream, Downstream, and Other supporting businesses that committed to increasing value for all stakeholders through:

- 1. Providing gas and developing infrastructure to utilize gas as energy and raw materials to create optimum value for the benefit of customers and society;
- 2. Creating added value for shareholders and employees, environmentally sound, has the advantage and prioritize safety;
- 3. Carry out the principles of professional, responsible and sustainable management of the Company;
- 4. Organizing other businesses to support gas utilization and sustainable business management.

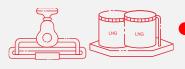


Business Portfolio

UPSTREAM

Natural Oil And Gas Production Natural gas reserves in Indonesia are larger than oil. Saka Energi Indonesia is a subsidiary of PGN that has business activities in the upstream business.





MIDSTREAM

Through TGI, KJG and Pertagas, PGN Maintain a very high reliability and operational infrastructure security.
FSRU Converts LNG into high-quality natural gas. PGN has 2 (two) FSRUs namely FSRU Lampung and FSRU West Java and also land base regasification facility in Arun through Pertagas

DOWNSTREAM



Gas Transport Module (Gas Link)

Gas Link is a solution for chanelling natural gas to location that are not connected to a gas pipeline



Commercial Customers

MRU is the solution for natural gas filling station for trantation using CNG technology



Commercial Customer

Efficency and reliability are important factor in distributing energy to commercial customers. PGN in this case can fulfil these needs



Gas Filling Station (SPBG) and Mobile Refueling Unit (MRU)

Subsidiary, Gagas Energi Indonesia operates 16 SPBG at 11 cities in Java and Sumatera



Power Plants

Power plant made from gas fuel is more environment friendly compared to oil fuel or coal



Household Customer

PGN has distributed gas to more than 400,000 household customers in 52 cities/regencies all over Indonesia



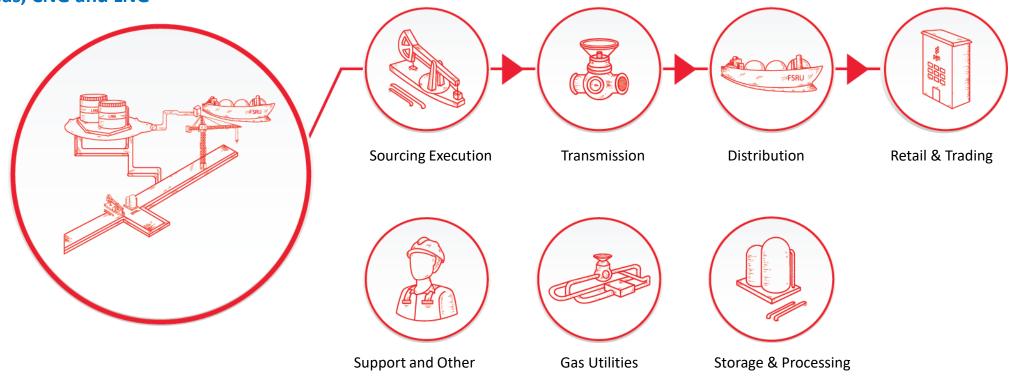
Industrial Sector

Indonesia's growth is driven by the growth of its industrial sector. PGN continues trying to encourage fuel usage efficiency by distributing natural gas to various industrial area in Indonesia



The Subholding Gas Co.

Pipeline Gas, CNG and LNG



Domestic Business Area & Portfolio



PGN, as a Gas Subholding, integrates natural gas infrastructure in Indonesia and improves access to energy for all society and users, through pipeline and non-pipeline infrastructure. At present, PGN, as a Gas Subholding, has operated in 67 districts/municipalities, in 17 provinces in Indonesia and shall continue opening new areas. Its end user segments enjoy a good supply of natural gas, starting from household customers, gas stations (SPBG), small-scale customers, commercials, industries, and power plants.



12 Gas Fueling Stations, 4 MRUs

- 2 Processing plant (stripping and compression)
- Transporting Gas in Trimester 3 2021: 1238 MMSCFD
- Distributing Gas in Trimester 3 2021: 873 BBTUD
- Gas Pipeline for Household 9653 km

reached ±9301 BOEPD.

Gas Processing Business

- Production of LPG in Trimester 3 2021 (incl. PSG) ± 101 TPD
- LNG Regasification by PAG in Trimester 3 2021 ±88 BBTUD

Board of Commissioners

(as of 3 May 2021 – Resolution of the Annual General Meeting of Shareholders)





President Commissioner **Arcandra Tahar**

- Master and Ph.D. of Ocean Engineering – Texas A&M University
- Having no affiliation with other members of the Board of Directors and the Board of Commissioners, as well as majority and/or controlling shareholders
- Previously served as Vice Minister Energy and Mineral Resources of Republic of Indonesia (2016 –2019)



Independent Commissioner **Dini Shanti Purwono**

- A Master (LL.M) of International Finance Law from Harvard Law School.
- A member of the Investment Committee of the Board of Commissioners PT Pertamina (Persero) and previously served as Special Staff to the President of the Republic of Indonesia
- Having no affiliation with other members of the Board of Directors and the Board of Commissioners



Independent Commissioner **Paiman Raharjo**

- A Master of Economic Administration from the University of Prof. Dr. Moestopo and Doctor of Administrative Sciences from Padjajaran University
- Having no affiliation with members of the Board of Directors and other members of the Board of Commissioners, as well as major shareholders and/or controllers.



Independent Commissioner **Christian H. Siboro**

- A Master of Business Administration
 & Management from PPM Graduate
 School of Management and Paris
 School of Business.
- Having no affiliation with members of the Board of Directors and other members of the Board of Commissioners, as well as major shareholders and/or controllers.



Commissioner
Warih Sadono

- A Master of Law from University of Padjadjaran and Doctoral Degree from University of Airlangga
- Having an affiliation with the Republic of Indonesia as the controlling shareholder, in his position as Expert Advisor of Implementation of Strategic Policy in Ministry of State-Owned Entities (BUMN)



- A MA and PhD in Economic, University of Colorado
- Having an affiliation with the Republic of Indonesia as the controlling shareholder, in his position as General Director of Funding & Risk in Ministry of Finance

Board of Directors

(as of 3 May 2021 – Resolution of the Annual General Meeting of Shareholders)





President Director **M. Haryo Yunianto**

- A Master of Management from Universitas Pembangunan Nasional Jakarta and Bachelor of Law from Universitas Islam Indonesia.
- Serves as President Director of PGN since May 3, 2021.
- Previously served as Corporate Services Director of PT Pertamina (Persero)



Director of Sales & Operation Faris Aziz

- Master of Management from University of Sumatera Utara (USU).
- Serves as a Director of Commerce since May 15, 2020.
- Last position as as SVP Supply Distribution & Infrastructure PT Pertamina (Persero)



Director of Infrastructure & Technology Achmad Muchtasyar

- A Master degree in Industrial Technology from University of New Haven
- Serves as a Director since May 3, 2021.
- Previously served as the Director of Business Development of PT Rekayasa Industri (REKIND)



Director of Finance & Risk Management Fadjar Harianto Widodo

- Bachelor Degree of Management from University of Diponegoro.
- Serves as Director since May 3, 2021.
- Previously served as SVP Controller PT Pertamina (Persero) and Director of Finance & Business Support of PT Pertamina EP



Director of HR and Business Support **Beni Syarif Hidayat**

- Bachelor of Social and Political Science from University of Padjadjaran, Bandung.
- Serves as HR and General Affairs Director of PGN since May 15, 2020.
- Last position as SVP Human Capital Management PT Pertamina (Persero)



Director of Strategy & Business Development **Heru Setiawan**

- A Master of Business Administration (MBA) from Montreal, Canada and Bachelor of Mechanical Engineering from Bandung Institute of Technology (ITB).
- Serves as a Director since May 3, 2021.
- Previously served as Director of Planning, Investment & Risk Management PT Pertamina (Persero)

6M-2021 Highlights



USD 197 Million (+2,707% yoy)

Net Income



USD 1,465 Million

Revenue

USD 409 Million

(+5% YoY)

EBITDA

USD 7,531 Million

Total Assets **USD 124 Million**

CAPEX



867 BBTUD (+7%)YoY

Gas Commercial



10,724 **KM Pipeline** Network

100% Infrastructure **Availability**



Industries & Commercials Businesses



1,841 Small





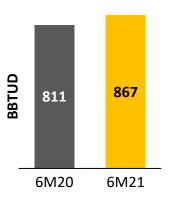
6M-2021 Updates

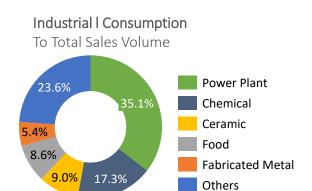



6M-2021 Operational Updates



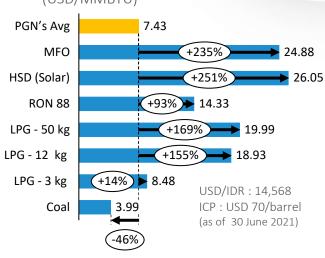
Gas Commercial



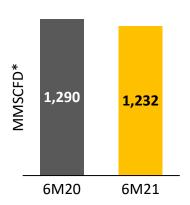




PGN's ASP vs Other Energiy (USD/MMBTU)

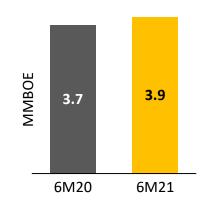


Gas Transmission



*) Excl. TGI Volume

Oil and Gas Lifting



Business Highlights

Improving consumption from industries and commercial customers as well as power sector contributes to higher gas commercial volume.

Natural gas remain competitive compared to oil related fuel.

Additional transmission volume coming from Kepodang field through KJG's transmission pipeline starting in Februari 2021.

Improvement from operating as well as drilling and exploration activities translates to higher lifting volume.

6M-2021 Financial Updates

Consolidated Income Statement



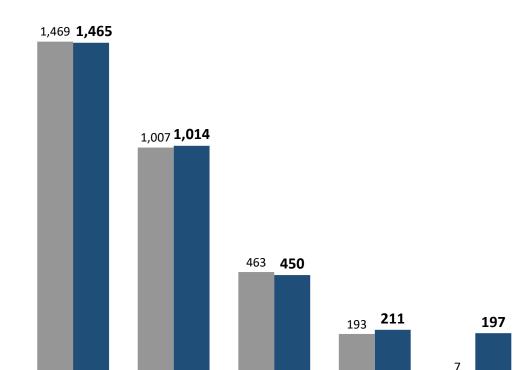
(US\$ Million)



Revenue

Cost of

Revenue



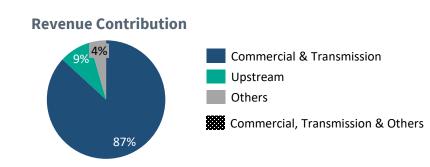
Gross Profit

Operating

Income

Net Profit

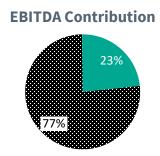
- **Higher Contribution** from upstream business segment supported the consolidated revenue remained steady.
- Increasing Net Profit mainly contributed from lower opex; gain in forex, higher profit from joint ventures combined with the reversal of provision from tax disputes.
- Increasing Consolidated EBITDA mainly contributed from higher operating income and increasing performance from upstream segment.



409

390

EBITDA



6M-2021 Financial Updates

Consolidated Balance Sheet

(US\$ Million)

Balance Sheet	31 Dec 2020	30 Jun 2021
TOTAL ASSETS	7.534	7.531
TOTAL LIABILITIES	4.579	4.357
TOTAL EQUITY	2.955	3.174

6M-2021 Financial Updates

Consolidated Cashflow

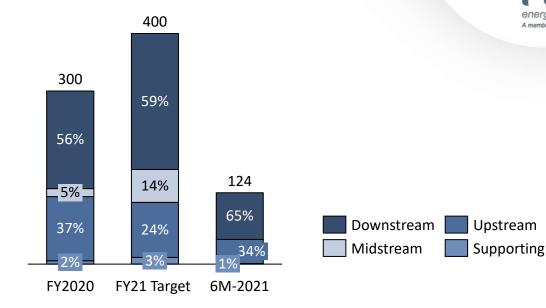
(US\$ Million)

Cashflow	30 Sep 2020	30 Jun 2021
Beginning Balance	1,040	1,179
Cash flow from operating	161	275
Cash flow from investment	175	11
Cash flow from financing	(124)	(103)
Foreign Exchange Impact	(13)	(14)
Ending Balance	1,239	1,348

Increasing Consolidated Cash Flow reflecting higher cash flow from operating activities

CAPEX (US\$ Million)

Upstream



Financial Ratios	30 June 2020	30 June 2021
EBITDA Margin	27%	28%
EBITDA /Interest Expense (x)	4.6	5.1
Debt-to-Equity (x)	0.8	0.7



6M-2021 Strategic Projects & Investment Updates



Crude Oil Transportation Pipeline Rokan Crude Oil Pipeline





DESIGN	TARGET OF	OPERATION	PROGRESS
 PIPE LENGTH: 367 KM PIPE DIAMETER 4" – 24" POTENTIAL VOLUME: 265.000 B0PD 	DURI-DUMAI	GKO-DUMAI AND : Q4-2021 : JANUARY 2022	58%

Existing route

Oil to Gas Conversion for Refineries





Total Potential Volume: ± 351 BBTUD

Refineries	Target of Operation	Progress
RU VI Balongan	August 2021	RU VI Balongan refinery has been supplied with gas since the fourth quarter of 2019 with a volume of 8 BBTUD via Pertagas. Potential additional gas supply up to 30 BBTUD from PGN to Balongan.
RU IV Cilacap	June 2023	Advanced study
RU V Balikpapan	January 2023	Preparation for EPC stage

Oil to Gas Conversion for Power Plants







Quick Win Sorong

Vol: 8 BBTUD Gas-in **January 2021**

Quick Win Nias & Tj. Selor

Vol: 4,4 & 0,66 BBTUD trading Agreement with PLN; On-progress tender

Phase 1 6 Cluster, 32 locations

Vol : 80,24 BBTUD

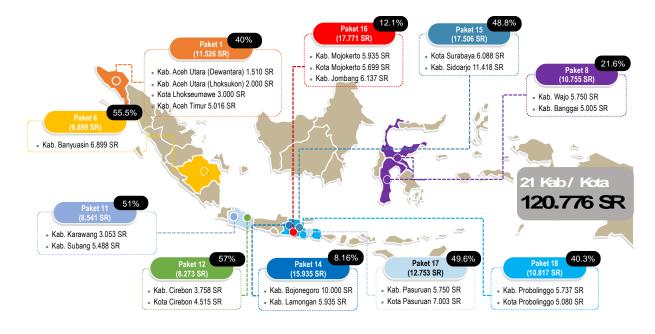
On-progress Development options (supply source, logistic scheme) & technology selection to obtain the most optimal supply chain

Phase 2

TBA (waiting for confirmation of new RUPTL PLN)

City Gas Project

APBN 2021 : 120.776



Progress:

Phase: 10 construction packages (21 cities/regencies)

Progress: 27,84% from planning 20,73%

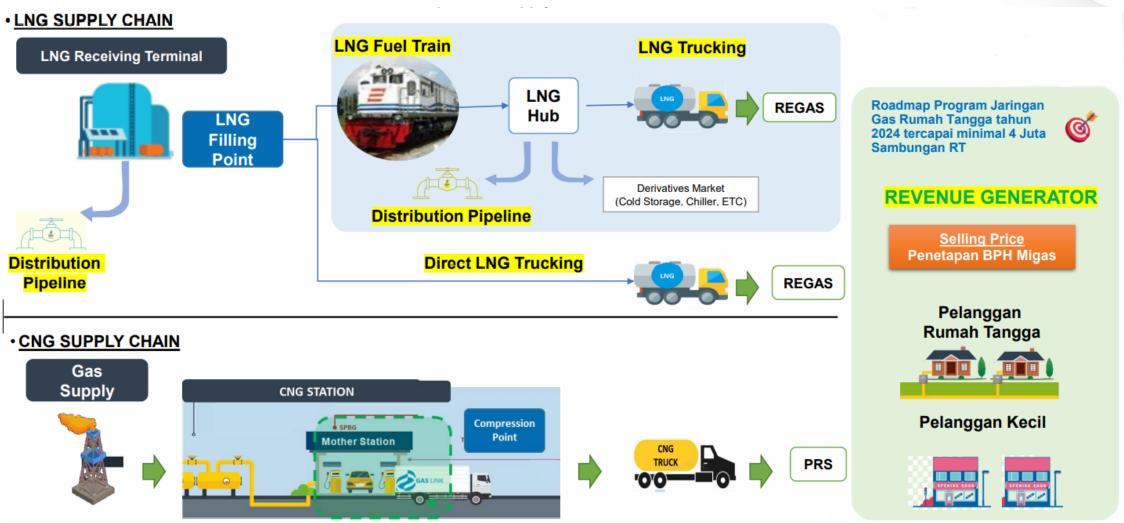


- Socialization of product (online, offline, digital ads, social media, SMS blast) and Customer's interest survey
- Customer's registration 15.903 SR
- On-progress construction 1.854 SR

City Gas Project Strategy

Supply Chain Optimization





HEADQUARTER

Jl. K.H. Zainul Arifin No. 20, Jakarta, Indonesia

Investor Relations:

PT Perusahaan Gas Negara Tbk Graha PGAS 6th Floor Jl. K.H. Zainul Arifin No. 20, Jakarta, Indonesia

Email: investor.relations@pgn.co.id

URL: https://ir.pgn.co.id/







